

IP 64 variable device mount - Individual.Lens.Optic - direct narrow/wide distribution - visually continuous

Device mounts made of galvanised, profiled sheet steel with zinc coating combined with polyester resin paint guarantees good corrosion protection; tool-free attachment with design-integrated push locks ensure protection against theft and disassembly. Integrated end faces made of plastic with sealing lips and an all-round closed seal to the support rail for a protection type up to IP64. Variable position on the support rail. Housing colour traffic white RAL 9016; Direct narrow/wide-beam light distribution using the Individual.Lens.Optic made of PMMA plastic. The single lens optics has a transparent seal, ensures absolute ease of assembly and are simple to maintain thanks to the easily cleaned surface. The inner rhythm of the 3-row single lens arrangement and the overriding device mount are perfectly in tune to guarantee a homogeneous appearance in the object. Electrical connection by means of a 1m connection cable for variable device mount positioning with a 5-pin, quick-fit plug connector in the light run with free phase pre-selection; With 3h emergency lighting battery; Luminaire status by visible status LED in luminaire (NL-B3); Luminous flux in emergency light mode 888 lm. They are exchangeable, permit modernisation and reliably prolong the service life of the overall system.

CHARACTERISTICS

Order number	19437027250	
EAN number	4020863419265	
Commodity code	94051190	
Certification mark	IP 64, Protection class I, F, D, HACCF DIN10500/Food/IFS-application-related suitability/BRC, Indoor, CE	
Impact resistance (IK rating)	IK03 (5°C bis 35°C)	
Ambient temperatur	ta 5°C to 35°C	
Warranty period	5 years	
State funding programs	BEG - Federal funding for efficient buildings (valid only for Germany)	

ELECTRICAL ENGINEERING

Controller	Electronic driver 3h emergency lighting (1 pcs.)
System output	79W
Mains voltage	230V/50Hz
Circuit breakers (inrush current)	13 pieces/B10, 21 pieces/B16, 22 pieces/C10, 36 pieces/C16
Energy efficiency class/light source	С

LIGHTING TECHNOLOGY


Placement	LED, Colour
	rendering/Light colour
	CRI ≥ 80 / 4000K
Colour tolerance (MacAdam)	3SDCM
Photobiological safety (Luminaire)	RG1
Nominal luminous flux	13866lm
Nominal luminous flux-emergency lighting mode	888lm
LED service life	50000h L80/B10 (Tq
	35°C)
Luminaire luminous efficiency	176lm/W
Beam angle	80° (C0) / 80 ° (C90)
UGR lat./long.	19.6 / 19.8

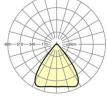
MECHANICS

Housing colour	traffic white RAL 9016	
Dimensions (LxWxH/DxH)	2299mm x 55mm x 37mm	
Weight (net)	2.9kg	
Type of installation	Mounting rail system installation, Light	
	structure	

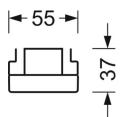
DEEP-LINK

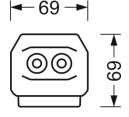
https://www.regiolux.de/en/article/19437027250





ηLB Φ ↓/↑ UGR lat./long. LED 14000lm 840 100 % 98 % / 2 % 19.6 / 19.8







Dimensions			
L B H	2299 mm 55 mm 37 mm	Length Width Height	